An Integrated Approach to

Reading, Comprehension, and Writing Skills

for Beginners

© 2020 Amrita Vidyalayam All Rights Reserved

Dear parents,

Is your child studying in UKG or in lower primary classes? Then this book is for you.

The objective of this book is to provide basic reading, comprehension and writing skills. We believe that the exercises in this book would help your child to improve her speaking skills as well.

A special feature of this book is that it uses only 460 words. All these are high frequency words. Familiarity with these high frequency words would help children speed up reading as they frequently appear in their textbooks.

We have used lots of images. Young ones learn through visualization. Whenever you teach your child, make it a point to use pictures. This improves their imagination skills.

The exercises are designed to enhance various skills required in learning English.

A brief introduction is given at the beginning of every chapter. Answers to the exercises are given at the end of each chapter.

As the primary caregiver, you have a great role in moulding the cognitive development of the young. You can lay a good foundation on which your child can grow. It is important to spend lots of time with a child who is below seven.

The great Greek philosopher, Aristotle, is supposed to have said, "Give me a child until seven, I will show you the man." Like Aristotle, many share the view that the first seven years are the most important period of one's life. It may not be true, but the fact remains that acquiring skills early gives children a head start in life.

We hope this offering will guide you in teaching the basics of English to your child.

Amrita Vidyalayam Team

Contents

Chapter	Description	Page
1	List of words used in this book	4
2	Reading in chunks	13
3	Improve reading with tongue twisters	39
4	Learn through pictures	46
5	Learning through pictures- matching exercises	76
6	Matching exercises - verbal	87
7	Learn through pictures- answering questions	113
8	Fill in the blanks exercises	133
9	Expanding sentences	155
10	Comprehension exercises	173
11	Learning to write	186

Chapter 8 - Fill in the blanks exercises

Fill in the blanks exercises is a standard procedure to test comprehension skills.

These exercises help children to improve vocabulary and understand different aspects of grammar.

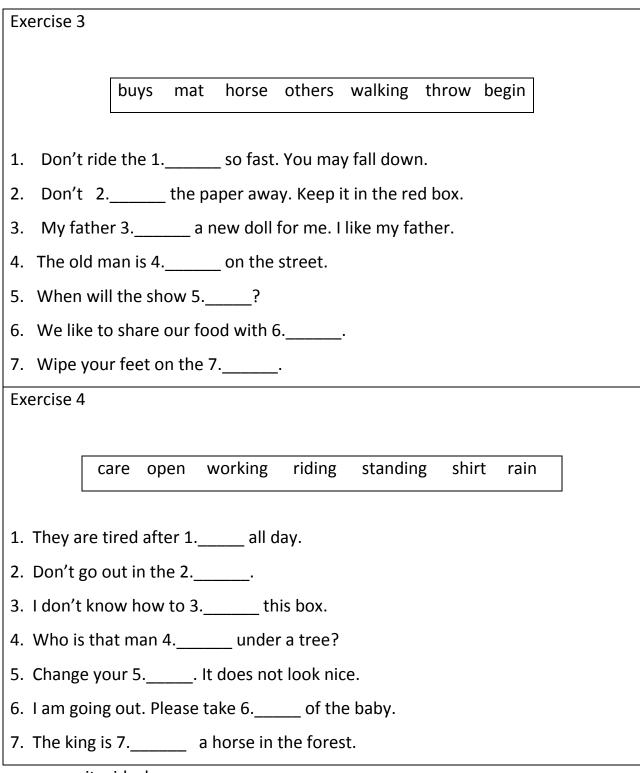
The 38 exercises in the chapter give sufficient practice.

The answers are given at the end of the chapter.

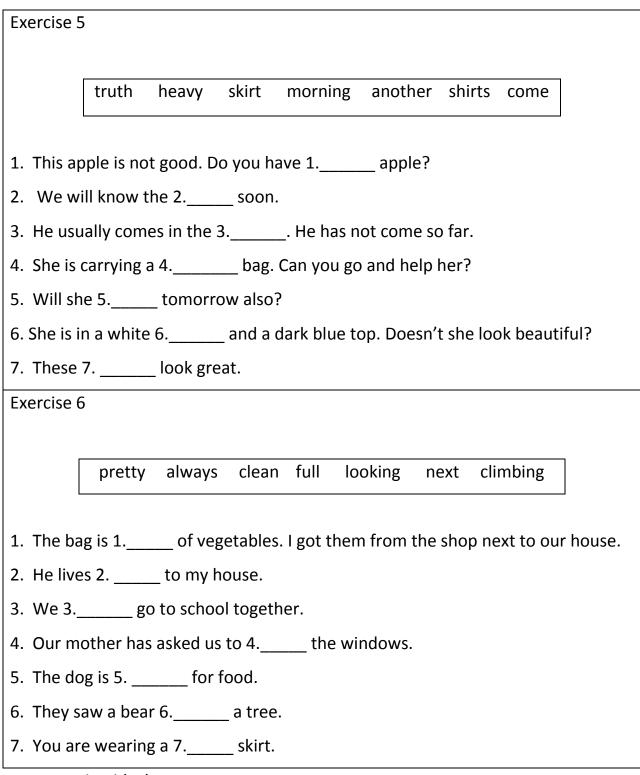
There are several websites which offer fill in the blanks exercises.

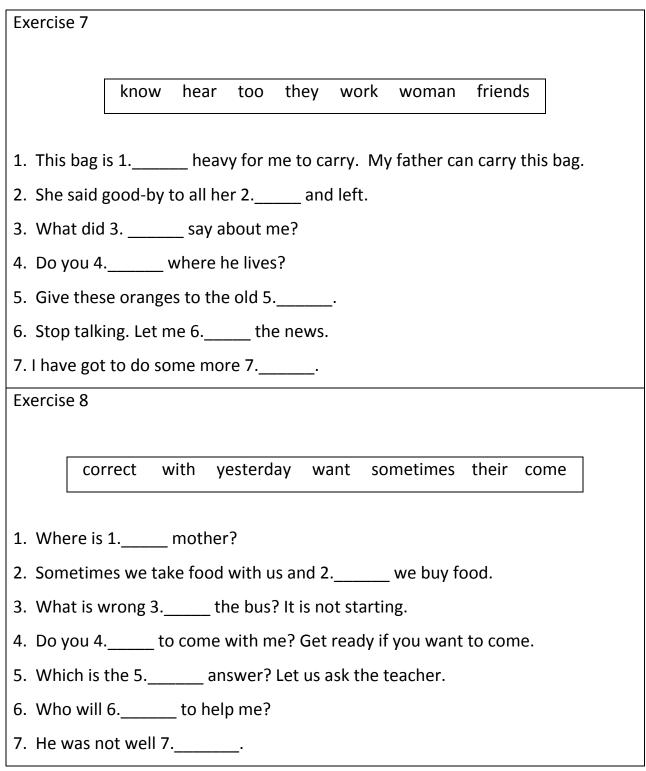
You may download some of these free.

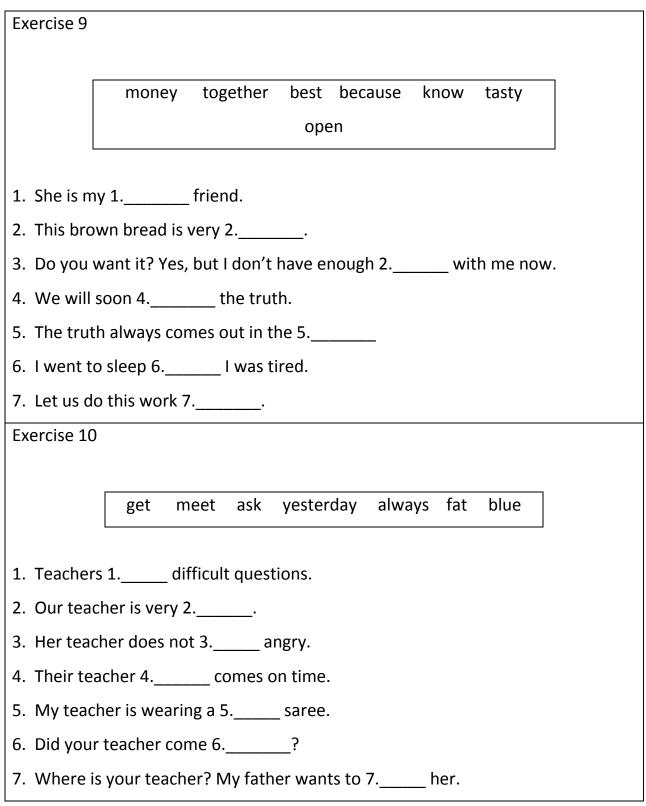
Exercise 1						
water mat large food bad beautiful wrong						
1. What a 1 flower!						
2. This is a 2 building.						
3. The 3 is very cold.						
4. This answer is 4						
5. Let us share our 5 with others.						
6. Wipe your feet on the 6						
7. Throw the 7 orange away.						
Exercise 2						
children sleeping work windows comes when hot						
1. Take all your things 1 you go out.						
2. He always runs fast and 2 first in the race.						
3. The rabbit is 3 under a big tree.						
4. Their house is very large. It has ten 4						
5. These 5 are good at all games.						
6. The sun is up. It is a 6 day.						
7. Have you done your 7?						

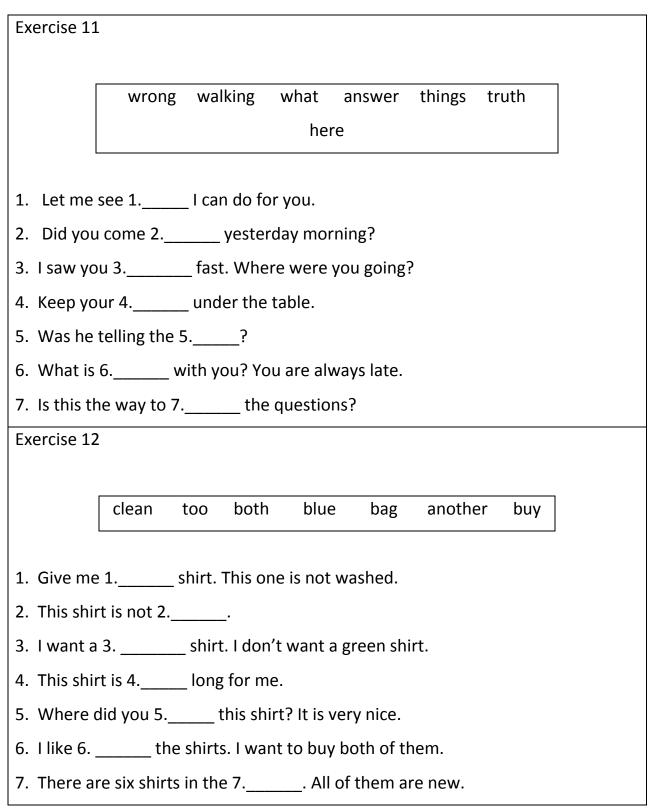


www.amritavidyalayam.org

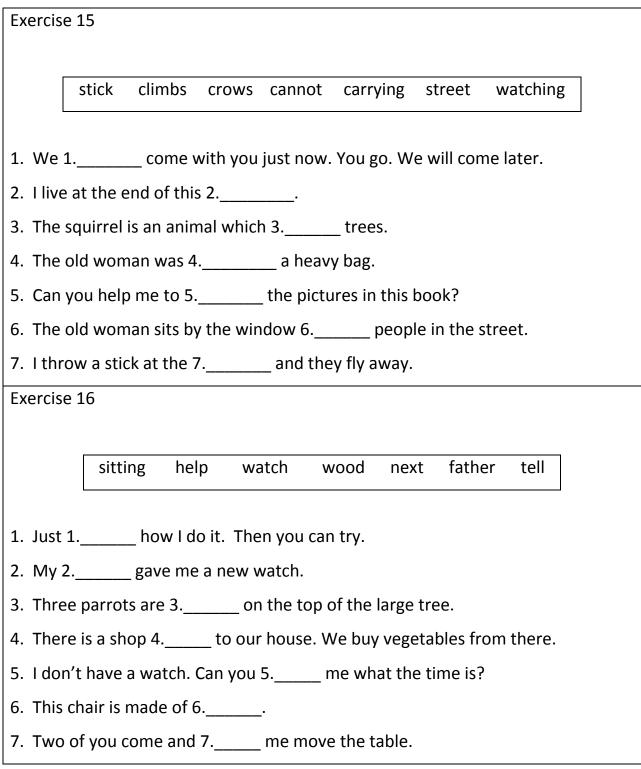






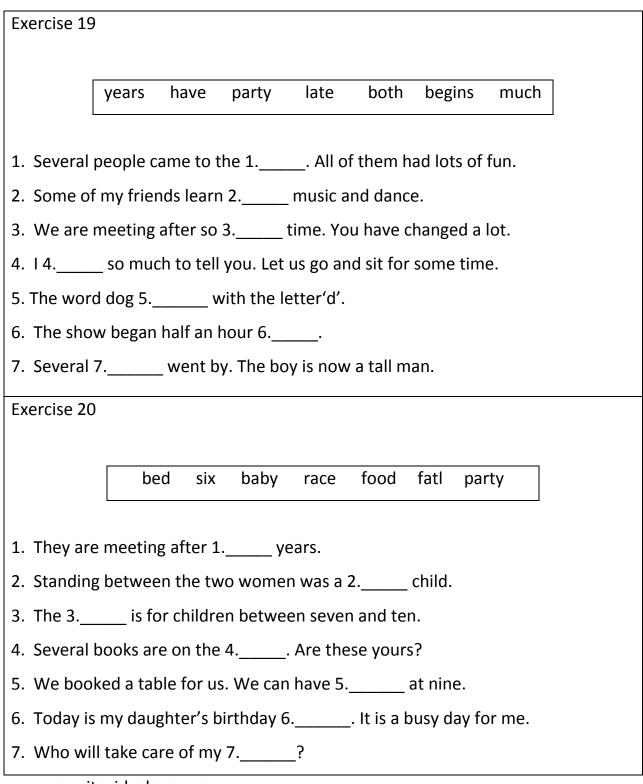


Exercise 13						
much see away best show after begins						
1. He is one of my 1 students.						
2. Shall we go for a walk 2 our work is over?						
3. We cannot 3 the end of the street. The street is very long.						
4. We ran after him but he got 4						
5. When will the 5 end?						
6. The show 6 at six and ends at seven.						
7. We had done so 7 for him bur he doesn't come to us at all.						
Exercise 14						
place late money stop drives some bus						
1. He came to the bus 1 just in time. The bus was there.						
2. He got into the wrong 2 He had to take another bus.						
3. He 3 the bus with lots of care.						
4. This train does not go to your 4 Another train will take you there.						
5. Is the train 5? Yes, the train is late by an hour.						
Do you have 6 to buy food? Yes, I have enough money.						
7. These oranges are very tasty. Do you want 7?						
www.amritavidyalayam.org						



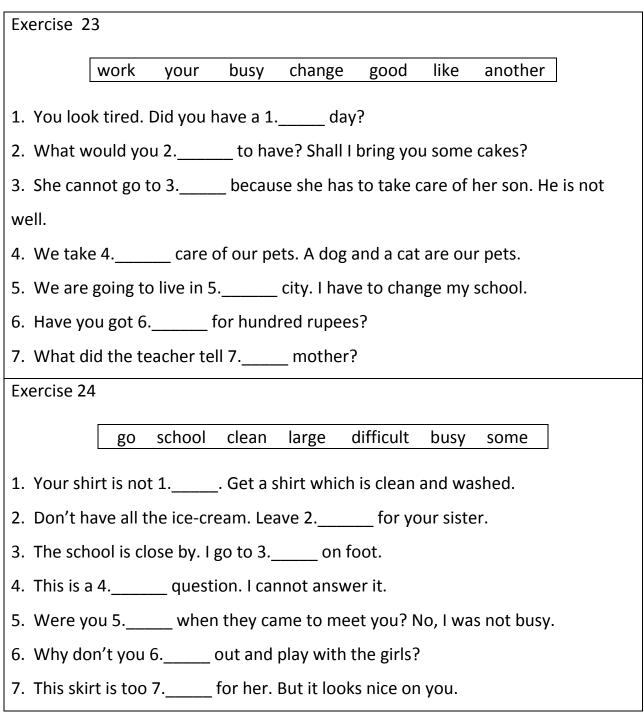
www.amritavidyalayam.org

Exercise 17						
tired sun two know under ways first						
1. My house is small. It has just 1 windows and a door.						
2. She ran like the wind and came 2 in the race.						
3. The wind was light and the 3 was not up. We had a long nice walk.						
4. Do you 4 the way to the bus stop?						
5. There are many 5 of doing this job.						
6. The horse was very 6 We gave it food and water.						
7. We sat 7 a tree for some time. We again started walking after						
sometime.						
Exercise 18						
live city walk hill writing far toys						
1. Put away your 1 It is time for the bed.						
2. We 2 at the top floor of the building.						
3. We are at the top of a 2 We look down at the village below.						
4. The village is far from the 4 We cannot go there on foot.						
5. My school is 5 away. We go to school by bus.						
6. Are you tired? We have to 6 some more time.						
7. The teacher is angry at us for not 7 the correct answers.						

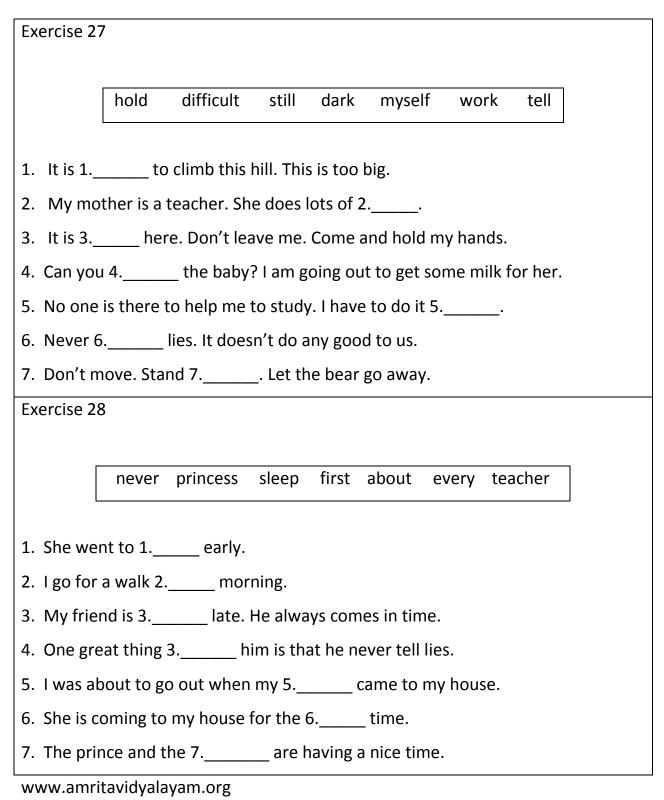


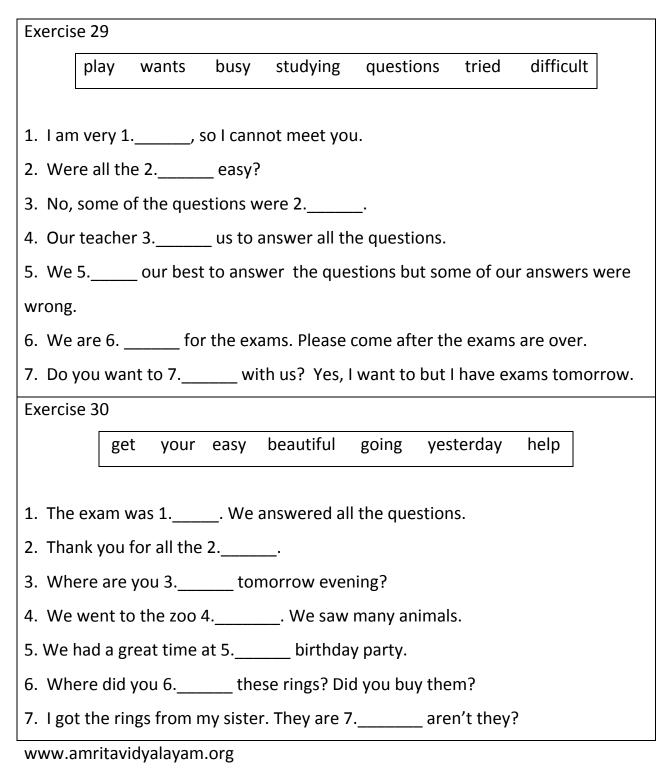
www.amritavidyalayam.org

Exercise 21							
tell bus busy table new meet wood							
1. The children are 1 drawing pictures.							
2. I myself made this chair out of 2 How do you find it?							
3. Keep the books on the 3 I have to take them to school.							
4. How are you coming? By 4 or by car? I will come by car.							
5. When are you going to 5 your friend? I am going to meet him at seven.							
6. I don't have a watch. Can you 6 me what the time is?							
7. They don't like the 7 teacher. As soon as she came, they ran away!							
Exercise 22							
because hungry better walk care street good							
1. Their house is on a busy 1 They cannot study because of the noise.							
2. The school takes good 2 of our children. The teachers are kind.							
3. The dog is 3 Give it something to eat.							
4. There is no need to 4 so fast. There is enough time and the stop is so							
near.							
5. He did not see them 5 he was busy talking to my mother.							
6. He is a 6 boy. He is kind to animals.							
7. Which is 7, the red shirt or the blue one?							
www.amritavidyalayam.org							

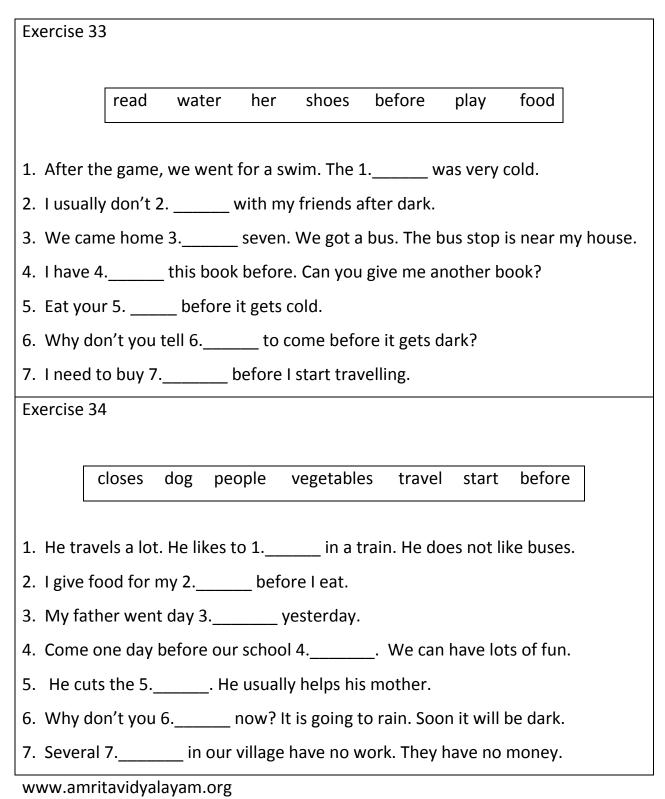


Exercise 25						
buildings know walk their tree great busy						
1. She drives the bus with 1 care.						
2. The street is very long. There are so many 2 on it.						
3. My friends don't come out of 3. houses in the morning.						
4. Do you 3 where is my teacher's house? My mother wants to meet her.						
5. This is a 5 street so drive with great care.						
6. Don't 6 so fast. Take care so that you don't fall.						
7. My brother falls from a 7 and his leg is hurt.						
Exercise 26						
swimming dark before vegetables clean leave water						
1. Wash your hands 1 you have food.						
2. I am going to 2 the windows this morning.						
3. Cats and dogs can see in the 3						
4. Don't 4 the house after dark.						
5. All the shops were closed. We could not buy any 5						
6. He dived into the 6 He knows how to swim.						
7. The ducks are 7 in the water. They are good at swimming.						



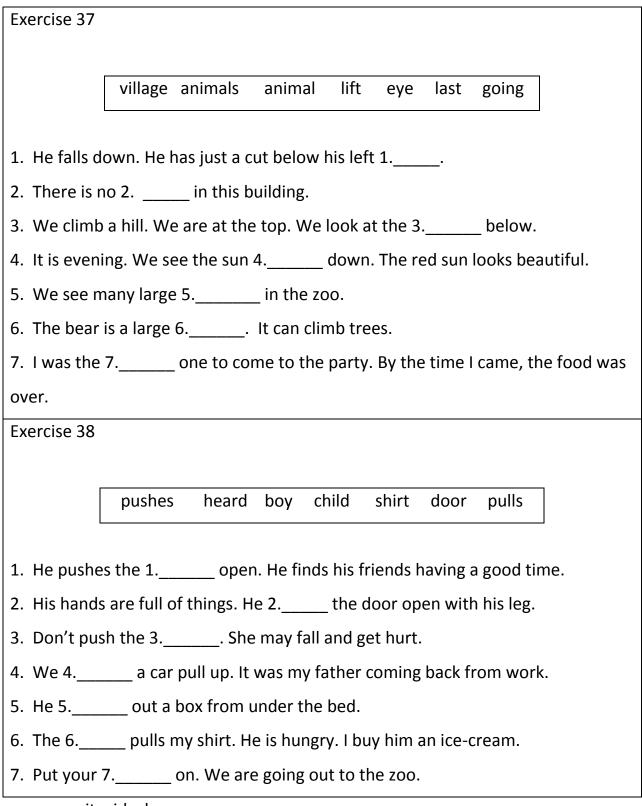


Exercise 31
what rains village about soon hear hours
1. Did you 1 any noise?
2. She is an old woman. She cannot hear 2 you are saying.
3. What do you know 3 our new teacher? I don't know much about her.
4. We had heavy 4 yesterday. It is still raining.
5. I sleep every day six 5 How many hours do you sleep?
6. There is a train to my 6 every hour.
7. Get home 7 It is going to rain. There are dark clouds in the sky.
Exercise 32
dog mother buy began after early home
1. Please look after my bags. I am going to 1 a pen.
2. Can you come to my house day 2 tomorrow?
3. I don't like walking 3 after dark.
 I don't like walking 3 after dark. I will look after my 4 and father when they get old.
4. I will look after my 4 and father when they get old.



150

Exercise 35
about children something towel swim after
yesterday
1. My friend came to see me day before 1
2. Why don't we go to the city day 2 tomorrow? We can be back after
two days.
3. I have three 3 Two boys and a girl.
4. How about going for a 4? It is a hot evening. The water is cold.
5. I was 5 to go out when my friend came.
6. I will make 6 for the children. They will be hungry after playing.
7. Where is the 7? The towel is on the table. Can you bring it?
Exercise 36
friend small soon here hungry children ready
1. The train will come 1 Get ready.
2. Mother, is the food 2? We are all so hungry!
3. I was ready to go out when my 3 came.
4. You must get ready quickly. The bus will be 4 soon.
5. Children are always 5 when they come from school.
6. The 6 are playing in the hot sun.
7. All of us cannot go in this 7 car. We need a large car.
www.amritavidyalayam.org



Answers to: Fill	in the	blanks.
------------------	--------	---------

No	1	2	3	4	5	6	7
1	beautiful	large	water	wrong	food	mat	bad
2	when	comes	sleeping	windows	children	hot	work
3	horse	throw	buys	walking	begin	others	mat
4	working	rain	open	standing	shirt	care	riding
5	another	truth	morning	heavy	come	skirt	shirts
6	full	next	always	clean	looking	climbing	pretty
7	too	friends	they	know	woman	hear	work
8	their	sometimes	with	want	correct	come	yesterday
9	best	tasty	money	know	open	because	together
10	ask	fat	get	always	blue	yesterday	meet
11	what	here	walking	things	truth	wrong	answer
12	another	clean	blue	too	buy	both	bag
13	best	after	see	away	show	begins	much
14	stop	bus	drives	place	late	money	some
15	cannot	street	climbs	carrying	stick	watching	crows
16	watch	father	sitting	next	tell	wood	help
17	two	first	sun	know	ways	tired	under
18	toys	live	hill	city	far	walk	writing
19	party	both	much	have	begins	late	years
20	six	small	race	bed	food	party	children
21	busy	wood	table	bus	meet	tell	new
22	street	care	hungry	walk	because	good	better
23	busy	like	work	good	another	change	your
24	clean	some	school	difficult	busy	go	large
25	great	buildings	their	know	busy	walk	tree
26	before	clean	dark	leave	vegetables	water	swimming
27	difficult	work	dark	hold	myself	tell	still
28	sleep	every	never	about	teacher	first	princess
29	busy	questions	difficult	wants	tried	studying	play
30	easy	help	going	yesterday	your	get	beautiful

Answers to: Fil	l in the	blanks.
-----------------	----------	---------

No	1	2	3	4	5	6	7
31	hear	what	about	rains	hours	village	soon
32	busy	after	home	mother	early	began	dog
33	water	play	before	read	food	her	shoes
34	travel	dog	before	closes	vegetables	start	people
35	yesterday	after	children	swim	about	something	towel
36	soon	ready	friend	here	hungry	children	small
37	eye	lift	village	going	animals	animal	last
38	door	pushes	child	heard	pulls	boy	shirt

Chapter 9 Expanding sentences

Expanding sentences is a great way of learning to write sentences.

See the sentence: The cat sat.

We can expand this sentence:

The **brown** cat sat.

The brown cat sat on the mat.

The brown cat sat on the mat yesterday.

The brown cat and the dog sat on the mat yesterday.

The brown cat and the **black** dog sat on the mat yesterday.

Expanding sentences is a good activity to teach children the position of words in a sentence. They learn more about the use of adjectives and adverbs. They learn to organise sentences by asking Where? When? How? Why? What?

Several websites provide exercises on expanding sentences.

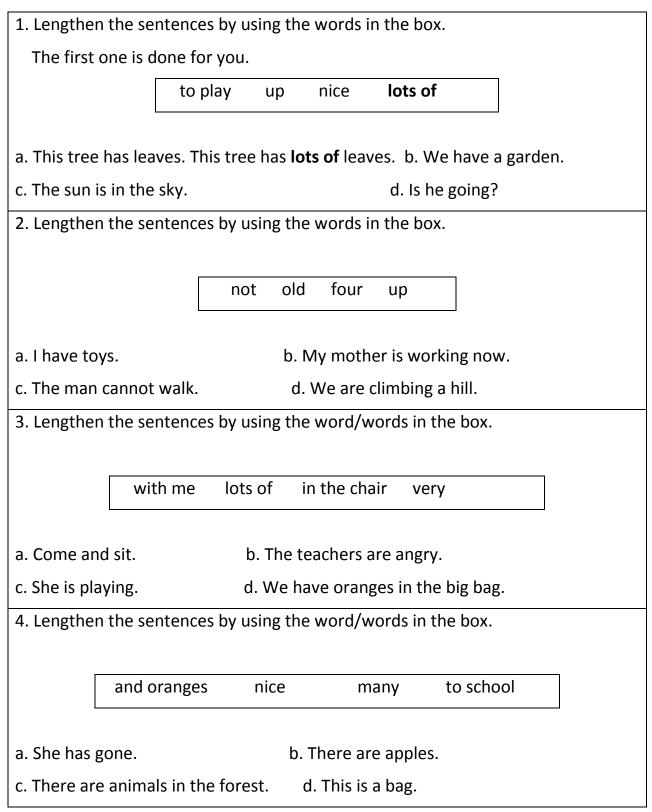
Have a collection of these exercises to help your child to write better.

Answers to the exercises are given at the end of the chapter.

1. Lengthen the sentences by using the words in the box.					
The first one is done for you.					
	yesterday three very big				
a. This is a tree. This is a big tree. b. There are oranges in this bag.					
c. I went to my friend's house. d. The questions were easy.					
2. Lengthen the sentences by using the words in the box.					
The first one is done for you.					
	busy Five white heavy				
a. Boys go to schoo	I. Five boys go to school. b. We live in a street.				
c. This is a bag.	d. Did you see my shirt?				
3. Lengthen the sentences by using the word/words in the box.					
	tasty away green new				
a. A parrot is sitting on a tree. b. I have a toy.					
c. The cat ran.	d. This is a cake.				
4. Lengthen the sentences by using the word/words in the box.					
	nice tomorrow quickly down				
a. Come here.	b. This is a skirt.				
c. Are you going?	d. He falls.				

www.amritavidyalayam.org

Learning to write – adding word/ words - Exercise 2 1. Lengthen the sentences by using the words in the box. The first one is done for you. round pet very now b. The teacher is angry. a. A table. A **round** table. c. I have a dog. d. Is he going? 2. Lengthen the sentences by using the words in the box. together red always quickly b. They are playing. a. He studies well. c. Come here. d. Did you see my shirt? 3. Lengthen the sentences by using the word/words in the box. doing large black six a. This is a bag. b. I am not well. c. There are books on the table. d. This is a tree. 4. Lengthen the sentences by using the word/words in the box. When together quickly pretty a. This is a picture. b. Go to her. c. Are you going? d. They play.



www.amritavidyalayam.org

1. Lengthen the sentences by using the words in the box.						
The first one is done	e for you.					
sitti	ing in water	seven	some]		
				<u> </u>		
a. Have bread. Have s	ome bread. b	. The baby	is on the mat.			
c. There are boxes on the floor. d. The ducks are swimming.						
2. Lengthen the senter	2. Lengthen the sentences by using the words in the box.					
in the	e evening fas	st ver	ry hot			
a. My father drives the	e car. b. They a	re working	under the sun.			
c. The cakes are tasty.	d. He goes	s to play.				
3. Lengthen the sentences by using the word/ words in the box.						
	little not	fast	several			
a. The teacher asks questions. b. Some children are kind.						
c. I like to run.	d. Thr	ree mice ar	e in the garden.			
4. Lengthen the sentences by using the word/words in the box.						
All	by bus	four	brown			
a. She has a cat.	b. T	he window	s are closed.			
c. This table has legs.	d. N	My father is	s coming.			

www.amritavidyalayam.org

1. Lengthen the sentences by using the words in the box.						
The first one is done for you.						
Some your too quickly						
a. These are pens. These are your pens. b. The plant is growing.						
c. People are standing. d. This shirt is long for me.						
2. Lengthen the sentences by using the words in the box.						
fast beautiful correct in water						
a. She is a girl. b. The boy ran.						
c. Write the answers. d. The boy swims.						
3. Lengthen the sentences by using the word/ words in the box.						
front of some quickly three						
a. Give the hungry man food. b. The girl walks.						
c. There is a garden in my house. d. He has pencils.						
4. Lengthen the sentences by using the word/words in the box.						
sleeping baby with me long						
a. They are playing. b. Give me a stick.						
c. The cat is on the floor. d. I have a brother.						

www.amritavidyalayam.org

1. Lengthen the sentences by using the words in the box. a lot of kind nice early a. She draws a picture. b. He is a boy. c. They came. d. He drinks milk. 2. Lengthen the sentences by using the words in the box. today white to eat very a. He has shoes. b. He did not go to school. c. Give him something. d. The bread was good. 3. Lengthen the sentences by using the word/ words in the box. with him all only do not a. He has two toys. b. Don't play. c. Answer the questions. d. The rabbits eat oranges. 4. Lengthen the sentences by using the word/ words in the box. to school a book today again a. He is late. b. It may not rain. c. He is reading. d. We are going.

Learning to write – adding word/ words - Exercise 6

1. Lengthen the sentences by using the words in the box. with a toy a picture water soon a. He came after you left. b. He is drawing. c. He is playing. d. Mary is drinking. 2. Lengthen the sentences by using the words in the box. by bus fast old two a. He ate eggs. b. He goes to school. c. The man is singing. d. She is walking. 3. Lengthen the sentences by using the words in the box. by train only and I to me a. She has two toys. b. She is throwing the ball. c. My friends are playing. d. They are coming. 4. Lengthen the sentences by using the words in the box. All sleeping in the evening large a. My friends and I play. b. They are under a tree. c. The windows are open. d. This is a building.

Learning to write – adding word/ words - Exercise 7

1. Lengthen the sentences by using the words in the box. beautiful / with me very much / / heavy / b. This is a watch. a. She is carrying a bag. c. The dog is running. d. I like my mother. 2. Lengthen the sentences by using the words in the box. in the sky fall good young a. He did something. b. He is a boy. c. I saw him. d. There are black clouds. 3. Lengthen the sentences by using the words in the box. to dance round crying more a. Did you see the baby? b. Let us do work. c. This is a table. d. I am going. 4. Lengthen the sentences by using the words in the box. with a pen enough home not a. I am going. b. There is money with me. c. It is dark. d. I write.

www.amritavidyalayam.org

1. Lengthen the sentences by using the words in the box. the fire of the tree very much to study b. Don't go near. a. She is going. c. The bird is at the top. d. I like my baby sister. 2. Lengthen the sentences by using the words in the box. myself Don't here over a tree a. I will do this. b. Let us sit. d. A bird is flying. c. Push the table. 3. Lengthen the sentences by using the words in the box. for a walk sometime big green a. A bell. b. Sit on the mat. d. I want to think about it. c. Let us go. 4. Lengthen the sentences by using the words in the box. the bear more not going a. Where is he? b. I want money. d. Don't go near. c. It is raining.

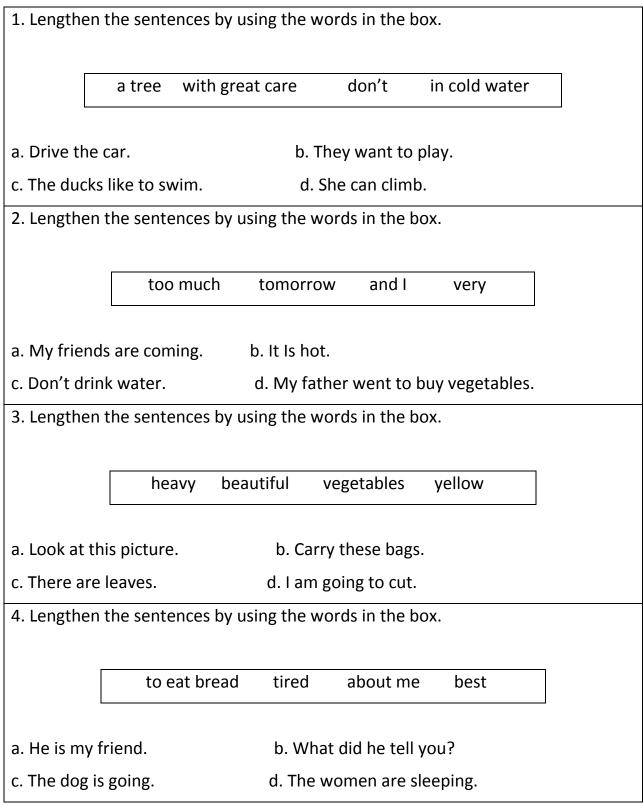
www.amritavidyalayam.org

1. Lengthen the sentences by using the words in the box. of the car the door near my house into the water a. She opens. b. He comes out. d. The children dive. c. They live. 2. Lengthen the sentences by using the words in the box. for a long time from above together some a. The cat falls. b. Let us eat. c. Take more. d. I danced. 3. Lengthen the sentences by using the words in the box. on the floor out hot young b. He sleeps. a. Drink some water. d. He is a man. c. Let us go. 4. Lengthen the sentences by using the words in the box. to write all with me you b. They want to help. a. Can you come? c. Use his pen. d. She opens the windows.

Learning to write – adding word/ words - Exercise 10

www.amritavidyalayam.org

Learning to write – adding word/ words - Exercise 11



www.amritavidyalayam.org

1. Lengthen the sentences by using the words in the box. with cold water together their lessons just now a. He has come. b. They are eating. c. He washes his face. d. They are learning. 2. Lengthen the sentences by using the words in the box. for a doll them too much tasty a. She wants to help. b. She is crying. c. Don't make noise. d. My mother makes food. 3. Lengthen the sentences by using the words in the box. under the table before the teachers and I heavy a. There is a cat. b. They are singing. c. My friends are going to swim. d. Where are the bags? 4. Lengthen the sentences by using the words in the box. by bus in this rain a cake very a. They came. b. Where are they going? c. The boy eats. d. It is hot.

Learning to write – adding word/ words - Exercise 12

www.amritavidyalayam.org

1. Lengthen the sentences by using the words in the box. every day all today the answers a. They think before writing. b. It will not rain. c. I buy vegetables. d. I clean the windows. 2. Lengthen the sentences by using the words in the box. falling down good large not b. They saw the rabbit. a. She is a student. c. This is a bus. d. My friends are coming today. 3. Lengthen the sentences by using the words in the box. in the rain long early many a. This is a train. b. The train carries people. c. The train came. d. They want to go out. 4. Lengthen the sentences by using the words in the box. in the evening how to play over the hill a cake a. They swim. b. They do not know. d. The bird flies. c. The girl eats.

Learning to write – adding word/ words - Exercise 13

www.amritavidyalayam.org

1. Lengthen the sentences by using the words in the box. There are some books don't small at night too many a. Push the table. b. The rat comes out. c. I like rats. d. There are rats in this house. 2. Lengthen the sentences by using the words in the box. myself from the floor on the table busy a. There are books. b. Pick up the paper. c. This is a street. d. I will clean the windows. 3. Lengthen the sentences by using the words in the box. pretty sleeping cow's round a. They saw a bear in the forest. b. This is a flower. c. We drink milk. d. This is a big table. 4. Lengthen the sentences by using the words in the box. my father's shirt don't yellow a lot b. They know my name. a. These are pencils. c. The boy eats. d. I am washing.

Learning to write – adding word/ words - Exercise 14

1. Lengthen the sentences by using the words in the box. by boat before good pet a. We have met. b. My sister is a singer. c. I like my dog. d. We came. 2. Lengthen the sentences by using the words in the box. baby to the party old new b. My sister is crying. a. I want to go. c. This is my shirt. d. The man cannot walk. 3. Lengthen the sentences by using the words in the box. with both my hands are on the floor quickly black a. Is there a pen on the table? b. The three boxes. d. He walks. c. I am holding the baby. 4. Lengthen the sentences by using the words in the box. the door left a lot large b. They travel. a. This is a house. c. The book is in my hand. d. I am cleaning.

Learning to write – adding word/ words - Exercise 15

Answers to Learning to write – adding word/ words exercises

Ex. No	No	а	b	С	d
1	1	big tree	three oranges	House yesterday	very easy
	2	five boys	busy street	heavy bag	white shirt
	3	green parrot	new toy	ran away	tasty cake
	4	here quickly	nice skirt	going tomorrow	falls down
2	1	round table	very angry	pet dog	going now
	2	He always	playing together	here quickly	red shirt
	3	black bag	doing well	six books	large tree
	4	pretty picture	her quickly	When are	play together
3	1	lots of leaves	nice garden	up in	going to play
	2	four toys	not working	old man	climbing up
	3	sit with me	very angry	playing in the chair	lots of oranges
	4	gone to school	apples and oranges	many animals	nice bag
4	1	some bread	sitting on	seven boxes	swimming in water
	2	car fast	hot sun	very tasty	play in the evening
	3	several questions	not kind	run fast	little mice
	4	brown cat	All the	four legs	coming by bus
5	1	your pens	growing quickly	Some people	too long
	2	beautiful girl	ran fast	correct answers	swims in water

3	some food	walks quickly	in front of	three pencils
4	playing with me	long stick	is sleeping	baby brother

Answers to Learning to write – adding word/ words exercises

Ex						
no	no	а	b	С	d	
6	1	nice picture	kind boy	came early	a lot of milk	
	2	white shoes	school today	something to eat	very fast	
	3	only two	play with him	all the	do not eat	
	4	late again	rain today	reading a book	going to school	
7	1	soon after	drawing a picture	playing with a toy	drinking water	
	2	two eggs	school by bus	old man	walking fast	
	3	only two	ball to me	friends and I	coming by train	
	4	playing in the evening	sleeping under	All the	large building	
8	1	heavy bag	beautiful watch	running with me	mother very much	
	2	something good	young boy	him fall	clouds in the sky	
	3	baby crying	more work	round table	going to dance	
	4	going home	enough money	not dark	write with a pen	
9	1	going to study	going to study near the fire		sister very much	
-	2	this myself	sit here	Don't push	flying over a tree	
	3	big bell	green mat	go for a walk	sometime about	
	4	he going	more money	not raining	near the bear	
10	1	opens the door	out of the car	live near my house	dive into the water	
	2	falls from above	eat together	some more	danced for a long time	

	3	some hot	sleeps on floor	the	go out	young man
	4	come with me	help you		pen to write	all the

Answers to Learning to write – adding word/ words exercises

Ex						
no	no	а	b	С	d	
11	1	car with great care	don't want	swim in cold water	climb a tree	
	2	coming tomorrow	very hot	too much water	father and I	
	3	beautiful picture	heavy bags	yellow leaves	cut vegetables	
	4	best friend	you about me	going to eat bread	tired women	
12	1	come just now	eating together	face with cold water	learning their lessons	
	2	help them	crying for a doll	too much noise	tasty food	
	3	cat under the table	singing before the teachers	friends and I	heavy bags	
	4	came by bus	going in this rain	eats a cake	very hot	
13	1	writing the answers	rain today	vegetables everyday	clean all	
	2	good student	large bus	rabbit falling down	not coming	
	3	long train	many people	came early	out in the rain	
	4	swim in the evening	know how to play	eats a cake	flies over the hill	
14	1	small table	out at night	don't like	too many rats	
	2	books on the table	paper from the floor	busy street	windows myself	
	3	bear sleeping	pretty flower	cow's milk	big round	
	4	yellow pencils	don't know	eats a lot	washing my father's shirt	

15	1	met before	good singer	pet dog	came by boat
	2	go to the party	baby sister	new shirt	old man
	3	black pen	Boxes are on the floor	baby with both my hands	walks quickly
	4	large house	travel a lot	left hand	cleaning the door

Chapter 10 - Comprehension exercises

Comprehending what we read is an important objective of learning a language.

Comprehension worksheets promote critical thinking. These exercises help children to develop analytical and reading skills.

Some of the reading skills are:

- Compare and contrast
- Problem solving
- Cause and effect
- Describing actions/objects
- Time order (sequence of events)

The aim of the exercises in this chapter is to make children aware of their reading skills.

Parents can make their own comprehension worksheets.

There are ten exercises in this chapter.

The answers are provided at the end of the chapter.

Comprehension Exercise 1 - Read the passage and answer the questions.

A king and his queen are walking in the forest. The forest is full of trees. They are hungry. They see an orange tree. The tree is full of oranges. The king climbs the orange tree. He brings down several oranges. They eat the oranges. They are not hungry now. They see a rabbit jumping about. They see a bear sleeping under a tree. They ride back home on their horses.

1. How many animals are there in this story? A. one B. two C. three

2. Which is correct? A. a bear jumps B. a rabbit jumps C. a horse jumps

3. Which is correct? A. The queen eats oranges. B. The king does not know how to ride a horse. C. The king does not know how to climb a tree.

4. Which is correct? A. The queen sees a mango tree. B. There is a bear in the forest. C. Only the king saw a rabbit jumping about.

5. Write the story in the correct order: 1. They are not hungry now. 2. They eat the oranges. 3. The king climbs an orange tree. 4. They are hungry.

6. Which is the only correct sentence?

A. There are only orange trees in the forest. B. There are no orange trees in the forest. C. The orange tree has several oranges.

7. The king _____ how to climb an orange tree.

A. knows B. does not know C. never know

8. The king and the queen ate the oranges because they were _____. A. hungry B. big C. small Comprehension Exercise 2 - Read the passage and answer the questions.

Γ

Suresh lives with his mother and fa	ather. He plays with his toys. He has several				
toys. He is a kind boy. There are many children near his house. He likes to play					
with them. He does not go out at r	night. He goes to school in the morning. The				
school bag is heavy. Suresh is a goo	od student. He goes out to play in the evening.				
He likes his parents because they t	ake good care of him.				
1. Which is correct?	A. Suresh has only two friends.				
B. Suresh has several friends.	C. Suresh has no friends.				
2. Which is correct? A. His father	r does not live with Suresh. B. Only his mother				
lives with Suresh. C. His father and	d mother live with Suresh.				
3. You can meet Suresh in his hou	se				
A. in the morning	B. at night C. in the evening				
4. Suresh goes to school a s	chool bag.				
A. carrying B. p.	ulling C. pushing				
5. Write in the correct order.					
	B. He gets up in the morning.				
C. He plays in the evening.	D. He goes to school.				
6. Suresh carries a bag to s	chool. A. two B. heavy C. light				
7. What are in the bag that Suresh A. bread B. books C. te					
8. He plays with his in the ev	vening. A. toys B. mother C. friends				
www.amritavidyalayam.org					

Comprehension Exercise 3 - Read the passage and answer the questions.

Balu's father lives far away. He works in a city. He cannot come home every night. Balu and his mother live in a village.

Balu writes letters to his father. He always asks him to come early. His father also writes to him. Balu is sad because his father is not getting tasty food because his mother is not with him.

When Balu comes from school his mother tells him the good news. His father is coming day after tomorrow. Balu runs out to tell his friends about his father. He can play with his father. He brings many things for him.

C) bad food

- Balu's mother makes _____.
 A) tasty food B) cold food
- 2. Balu's' father works in a _____.
 - A) village B) house C) city
- 3. Balu is sad because _____.
 - A) his mother is not with him B) his father is not getting good food
- C) his father does not like him D) his father comes home every night
- 4. Balu and his mother live in a _____.
- A) village B) town C) city
- 5. The village is _____ from the city.
 - A) very near B) next to C) far away
- 6. Balu _____ his father.
 - A) does not like B) likes C) sleeps
- 7. Balu wants his father to _____.
 - A) go away B) not to come C) come soon

www.amritavidyalayam.org

Comprehension Exercise 4 - Read the passage and answer the questions.

 Suma is studying in a school. Her school is far away from home. She cannot walk to school. She goes to school by bus. Her school bus always comes in time. She has to leave home by seven in the morning. She doesn't like to get up early. Her father calls her. She gets up because she has to get ready to go to school. She has too many things to study. The school bag is heavy. Both her father and mother help her with her lessons. Suma learns her lessons well. 1. Suma is not late to school because A) her bus always comes late B) her bus always comes in time 2) Suma goes to school A) on foot B) by train C) by bus 3. One thing Suma does not like is A) tasty food B) getting up early C) studying 4. Suma has so many things to do at school. So Suma comes home from school A) ready to play B) tired C) to go out with his father 5. She has to go to school by bus because the school is A) close to her house B) far away from her house 6. One good thing about Suma is A) she studies well B) she doesn't like to get up early 7. Her school bag is heavy because the bag has 	
 Her father calls her. She gets up because she has to get ready to go to school. She has too many things to study. The school bag is heavy. Both her father and mother help her with her lessons. Suma learns her lessons well. 1. Suma is not late to school because	
 She has too many things to study. The school bag is heavy. Both her father and mother help her with her lessons. Suma learns her lessons well. 1. Suma is not late to school because A) her bus always comes late B) her bus always comes in time 2) Suma goes to school A) on foot B) by train C) by bus 3. One thing Suma does not like is A) tasty food B) getting up early C) studying 4. Suma has so many things to do at school. So Suma comes home from school A) ready to play B) tired C) to go out with his father 5. She has to go to school by bus because the school is A) close to her house B) far away from her house 6. One good thing about Suma is A) she studies well B) she doesn't like to get up early 7. Her school bag is heavy because the bag has 	
 Suma is not late to school because A) her bus always comes late B) her bus always comes in time Suma goes to school A) on foot B) by train C) by bus One thing Suma does not like is A) tasty food B) getting up early C) studying Suma has so many things to do at school. So Suma comes home from school A) ready to play B) tired C) to go out with his father She has to go to school by bus because the school is A) close to her house B) far away from her house One good thing about Suma is A) she studies well B) she doesn't like to get up early Her school bag is heavy because the bag has 	She has too many things to study. The school bag is heavy. Both her father and
 A) on foot B) by train C) by bus 3. One thing Suma does not like is A) tasty food B) getting up early C) studying 4. Suma has so many things to do at school. So Suma comes home from school A) ready to play B) tired C) to go out with his father 5. She has to go to school by bus because the school is A) close to her house B) far away from her house 6. One good thing about Suma is A) she studies well B) she doesn't like to get up early 7. Her school bag is heavy because the bag has 	1. Suma is not late to school because
 A) tasty food B) getting up early C) studying 4. Suma has so many things to do at school. So Suma comes home from school A) ready to play B) tired C) to go out with his father 5. She has to go to school by bus because the school is A) close to her house B) far away from her house 6. One good thing about Suma is A) she studies well B) she doesn't like to get up early 7. Her school bag is heavy because the bag has 	
 4. Suma has so many things to do at school. So Suma comes home from school A) ready to play B) tired C) to go out with his father 5. She has to go to school by bus because the school is A) close to her house B) far away from her house 6. One good thing about Suma is A) she studies well B) she doesn't like to get up early 7. Her school bag is heavy because the bag has 	
 5. She has to go to school by bus because the school is A) close to her house B) far away from her house 6. One good thing about Suma is A) she studies well B) she doesn't like to get up early 7. Her school bag is heavy because the bag has 	4. Suma has so many things to do at school. So Suma comes home from
 6. One good thing about Suma is A) she studies well B) she doesn't like to get up early 7. Her school bag is heavy because the bag has 	5. She has to go to school by bus because the school is
7. Her school bag is heavy because the bag has	6. One good thing about Suma is
(A) too many tays (B) too many books (C) too many shace	7. Her school bag is heavy because the bag has
A) too many toys B) too many books C) too many shoes	A) too many toys B) too many books C) too many shoes

www.amritavidyalayam.org

Γ

Comprehension Exercise 5 - Read the passage and answer the questions.

Rajesh is an old man. He is carrying a bag. There are vegetables in it. He is going home. He buys vegetables from a shop near his house. He goes to the shop on foot. He makes tasty food. He gives food to children who do not have enough to eat. He also gives food to birds and dogs.

He gets up early in the morning and starts working. Lots of birds come and he gives bread to them. Two cats come and drink milk. The dogs also get food. In the evenings, Rajesh meets his friends. They sit under a tree.

1. Rajesh is ______ to animals. A). cruel B). hits C). kind

2. Rajesh is _____. A) young B) old C) student

3. He buys ______ from a shop. A) vegetables B) chicken) bags

4. The old man and his friends _____ under a tree.

A) meet B) stand C) dance

5. The dogs, birds and cats like him because he gives them _____.

A) ducks B) food C) flowers

6. Rajesh does not give food to _____.

A) birds B) cats C) children D) rats

7. Pick the only correct sentence.

A) The old man plays with children. B) He gives milk to dogs.

C) He meets his friends. D) There are toys in his bag.

8. The two good things about the old man are

A) he is kind and buys soap B) he gets angry, he is kind

C) he studies well, eats tasty food D) he is kind, he makes good food

www.amritavidyalayam.org

Comprehension Exercise 6 - Read the passage and answer the questions.

Tom studies in a school. All the teachers like him because he is a good student. He does what the teachers ask the children to do. He does well in exams because he thinks before answering questions.

They don't have enough money so he walks to school. He has to start early for school. He is never late.

He has to study a lot but he finds time to help his mother. He knows his mother is busy working from morning to night. She gets up before Tom and she sleeps after Tom goes to sleep. Tom cleans his shoes and washes his shirt. He helps his mother in their garden. He waters the plants. He has a sister and a brother.

1. How many are there in Tom's house?

A) Tom's mother and three children B) Tom's mother and two children

2. Pick the only correct sentence. A) Tom's mother has lots of money.

B) Tom is late to school sometimes. C) His shoes are neat.

3. Pick the only correct sentence. A) Some teachers do not like Tom. B)

There is a garden in his house. C) His mother has five children.

4. Two good things about Tom are:

A. He helps his mother.	B. He does not help his	C. He walks to school.
He goes to school late.	mother. He studies well.	He is never late.

5. Which is correct? A. Tom's mother works the most.

B. Tom works the most.

Comprehension Exercise 7 - Read the passage and answer the questions.

This is a big tree. It has many leaves. Birds make nests in this tree. Dogs want to hurt cats. Sometimes cats climb the tree. Dogs cannot climb trees. The tree is not in a forest. It stands in a village.

When the sun is hot, farmers sit under the tree. Sometimes, they sit around the tree and have their food. When it rains children stand under the tree. Sometimes, dogs sleep under the tree.

1. Pick the only correct sentence.	1) The tree is in a city.
2) The tree is in a village	3) The tree is in a forest.
2. Pick the only wrong sentence.	1) Farmers sit under the tree.
2) Dogs climb trees.	3) Birds make use of the tree.
3. Pick the only correct sentence.	1) The tree has no leaves.
2) Women sit under the tree.	3) Farmers sit under the tree.
4. Pick the only wrong sentence.	1) The tree is in a forest.
2) Many animals use the tree.	3) The sun is never hot.
5. Pick the only correct sentence.	1) It always rains in the village.
2) Birds live on the tree.	2) Rats make nests in the tree.
6. Pick the only wrong sentence.	1) Farmers sit under the tree.
2) Farmers cut the tree.	3) Farmers eat food under the tree.
7. Pick the only correct sentence.	1) The tree is small.
2) Cats are always in the tree.	3) Birds like the tree.
8. Pick the only wrong sentence.	1) This is a big tree.
2) Cats make nests in the tree	. 3) The tree is in a village.

Comprehension Exercise 8 - Read the passage and answer the questions.

My mother is working in the garden. She sees a baby squirrel. She looks around. The father squirrel and the mother squirrel are not there. What to do? She takes it home and gives it some milk. It drinks the milk. The baby squirrel is our new pet. The whole family likes it. We have a dog, Jimmy. It does not hurt the squirrel. We call it Ruby. It grows fast. Soon it runs around the house. It sleeps under my table. It sits on my chair as if it is the king of the house.

Ruby wants to go out. It sees other squirrels jumping about and climbing trees. We let Ruby go. It is with the other squirrels. Every morning, Ruby comes to our house. It will go only after it gets something from my mother. We think Ruby is still our pet.

 Ruby is a ______. A. hen B. squirrel C. dog.
 The name of our dog is ______. A. Jimmy B. Jammy C. Jummy
 Ruby likes ______ the most. A. my father B. me C. my mother
 Pick the only correct sentence A. Jimmy does not like Ruby. B. My mother does not like Ruby. C. My father likes Ruby.
 We let Ruby out of the house because she wants to ______. A. be with farmers B. be with the other squirrels C. it wants food
 What is one good thing about Jimmy? A. It hurts small animals. B. It drinks milk. C. It does not hurt Ruby.
 Which is correct? A. All in the family like Ruby. B. Jimmy is a squirrel.

Comprehension Exercise 9 - Read the passage and answer the questions.

Rita lives with her father and mother. They don't have enough money. Her father doesn't have work on all days. Sometimes they don't have enough food to eat. Rita goes to school. Her shoes are old. She cannot use them now.

They don't have money to buy new shoes. What to do? A friend of Rita tells her," There is a shop where you can buy old shoes. The shoes are old but they are good." Her father and Rita go to the shop. They find black shoes that are good. Her mother cleans the shoes. They look much better now. They buy white socks. Now Rita is ready to go to school with neat black shoes and new white socks.

1. Rita buys old shoes because ______.

- 1) she has enough money 2) she does not like new shoes
- 3) All new shoes are brown 4) she does not have enough money

2. The colour of her shoes is _____. 1. blue 2. black 3. brown

3. How many are there in Rita's house? 1. Three 2. Four 3. One

- 4. Pick the only wrong sentence. 1. Rita's shoes are black.
 - 2. Rita's socks are black. 3. They don't have enough money.
- 5. Pick the only correct sentence. 1. Rita does not go to school.
 - 2. Rita has a big dog. 3. Rita has white socks.
- 6. Pick the only wrong sentence. 1. The shoes are black.

2. Rita's father works on all days. 3. The socks are white.

Comprehension Exercise10 - Read the passage and answer the questions.

We have a pet dog. Its name is Jimmy. How did we get Jimmy? One morning, my father found a small dog at the front door of the house. We don't know how it got there. Father called all of us. The little dog looked pretty. All of us liked the nice looking dog. We gave milk to the hungry dog.

Jimmy lives in our house. It is a big black dog now. It plays with my young sister. It is with mother when she works in the garden. When father goes out for a walk, it goes with him. When I study, Jimmy is under my table. It pulls at my bed sheet and makes me get up in the morning. I am never late to school. When I come back from school, it is ready to play with me.

1. The colour of Jimmy is ______. 1. white 2. black 3. black and brown

2. Jimmy is now a _____.

1. A small black dog. 2. A large black dog. 3 A big white dog.

- 3. Pick the only wrong statement. 1. All of us like Jimmy.
 - 2. Sometimes, Jimmy is in the garden. 3. Jimmy is my friend's dog.

4. Pick the only correct statement. 1. Jimmy is not our dog.

2. Jimmy is small now. 3. It goes with father for a walk.

5. I am never late to school because_____.

1. My father calls me. 2. The school bus is always late.

3. Jimmy makes me get up early.

6. When we got Jimmy, it was very _____. 1. big 2. small 3. white

7. Who is with mother in the garden? 1. My sister 2. My father 3. Jimmy

NO	1	2	3	4	5	6	7	8
1	С	В	А	В	4,3,2,1	С	А	А
2	В	С	В	A	B,D,C,A	В	В	С
3	А	С	В	А	С	В	С	
4	В	С	В	В	В	А	В	
5	С	В	А	А	В	D	С	D
6	А	С	В	С	А			
7	1	2	3	1	2	2	3	2
8	А	A	С	С	В	С	А	
9	4	2	1	2	3	2		
10	2	2	3	3	3	2	3	

Answers to Comprehension Exercises

Chapter 11 Learning to Write

The ultimate aim of learning a language is to acquire the skills to handle the language. Speaking and writing are as important as reading skills.

In this chapter, the child is encouraged to write on her own.

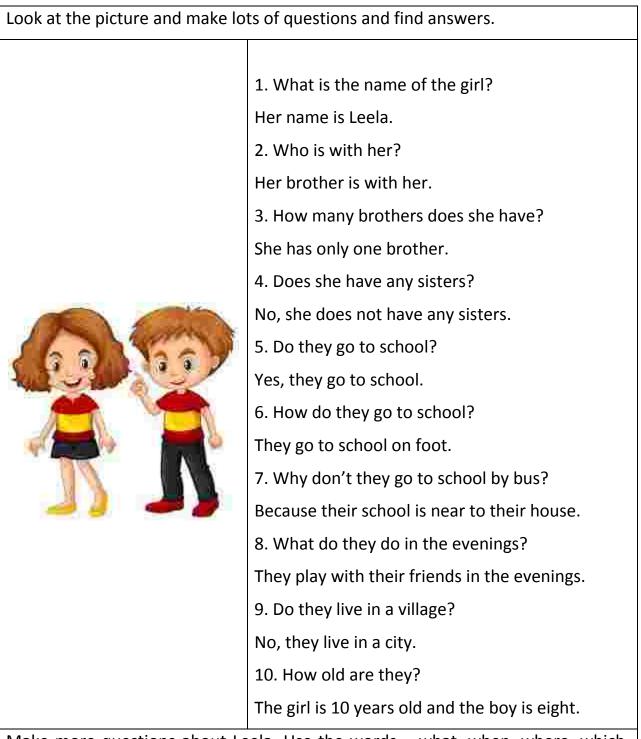
The best way to make a child write is to make her ask questions and let her find the answers. Once this thought process is done, the actual writing - putting the thoughts on paper - becomes easier. Make a template of questions to be asked. See the examples given.

Show pictures to your child and ask her questions. Describing the pictures give children confidence to speak the language fluently. The child builds a collection of adjectives and action verbs which are so essential to convey one's ideas.

Look at the picture an	nd make lots of questions and find answers.
	 What is his name? His name is Tom. What is the colour of his shirt? The colour of his shirt is yellow. Which colour does he like the most? He likes blue colour the most. Does he go to school? Yes, he goes to school. Is he a good student? No, he is not a good student. How does he go to school? He goes to school by bus. Does he have many friends? Yes, he has lots of friends. Do his teachers like Tom? No, they don't like Tom. Why do they not like Tom? They do not like Tom because he does not study. When does he go to school? He goes to school by seven.

Learning to write - asking questions and finding answers: Example 1

Make more questions about Tom. Use the words – what, when, where, which, whose, why, how, is, are, does, do, did, can, shall, must etc.



Learning to write- asking questions and finding answers: Example 2

Make more questions about Leela. Use the words – what, when, where, which, whose, why, how, is, are, does, do, did, can, shall, must etc.

 1. What is this? This is a bag. 2. What is in this bag? There are books, pencils, in this bag. 3. Whose bag is this? This is my bag. 4. Is the bag heavy? Yes, the bag is heavy. 5. Where is the bag? The bag is on the table. 	Look at the picture and make lots of questions and find answers.	
 6. What is the colour of the bag? The colour of this bag is red and blue. 7. Do you like this bag? No, I don't like this bag. 8. Why don't you like the bag? Because it is old. 9. Do you want a new bag? Yes, I want a new bag. 10. Do you have any other bag? No, I don't have any other bag. 	Make more question	 This is a bag. 2. What is in this bag? There are books, pencils, in this bag. 3. Whose bag is this? This is my bag. 4. Is the bag heavy? Yes, the bag is heavy. 5. Where is the bag? The bag is on the table. 6. What is the colour of the bag? The colour of this bag is red and blue. 7. Do you like this bag? No, I don't like this bag. 8. Why don't you like the bag? Because it is old. 9. Do you want a new bag? Yes, I want a new bag? No, I don't have any other bag.

Learning to write- asking questions and finding answers: Example 3

Learning to write- asking questions and finding answers: Example 4

Look at the picture and make lots of questions and find answers.



- What is the picture about?
 The picture shows two squirrels.
- 2. How many squirrels are there? There are two squirrels.
- 3. Where are the squirrels? The squirrels are on a tree.
- 4. Is the squirrel a big animal?No, the squirrel is a small animal.
- 5. Where do squirrels live? Squirrels live on trees.
- 6. Does the squirrel make nests? Yes, the squirrel makes nests.
- 7. These squirrels are pretty, aren't they?Yes, these squirrels are pretty.
- 8. Can they run fast?
 - Yes, they can run fast.
- 9. Do big birds eat squirrels? Yes, they eat squirrels.
- 10. How long do squirrels live?
 - They live 2-4 years.

Make more questions about the bag. Use the words – what, when, where, which, whose, why, how, is, are, does, do, did, can, shall, must etc.

Look at the picture and make lots of questions and find answers. 1. 1. Who are in this picture? The picture shows two children. 2. Are they boys? No, they are girls. 3. What are the girls doing? They are holding hands. 4. Who is in picture 2? A girl is in picture 2. 2. 5. Where is she and what is she doing? She is in her house and she is about to play. 6. Does she have many toys? Yes, she has many toys. 7. Does she share her toys with others? Yes, she does. 8. Who are in this picture 3? 3. There are boys in this picture. 9. What are they doing? They are playing. 10. Are they sitting on the floor? No, they are sitting on chairs. Make more questions about the children. Use the words – what, when, where, which, whose, why, how, is, are, does, do, did, can, shall, must etc.


Learning to write- asking questions and finding answers: Example 5

Look at the picture and make your own questions. Find the answers. Say something about the picture in your mother tongue. Write a few sentences in English about the pictures.







www.amritavidyalayam.org



www.amritavidyalayam.org



www.amritavidyalayam.org



www.amritavidyalayam.org